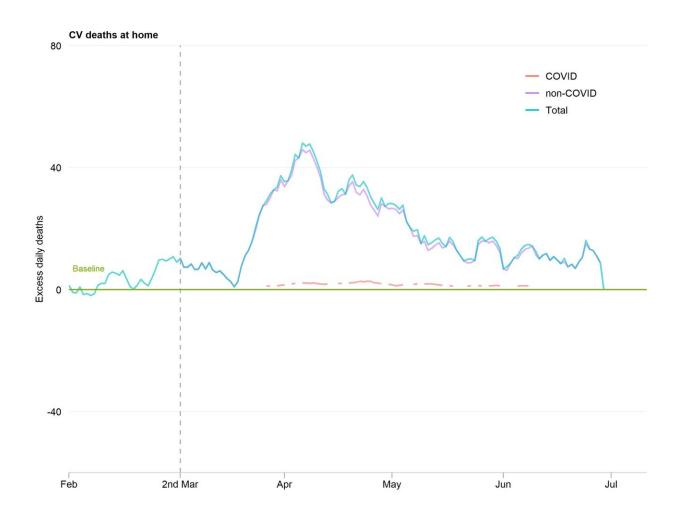


# Thousands of excess deaths from cardiovascular disease during the COVID-19 pandemic

### September 29 2020



There are three graphs that help explain this story. They show the location of excess daily deaths: at home, in care homes and in hospital from February 2020 through to the end of June. Lockdown began on 23 March. Excess deaths at home and in care homes rise sharply from the middle of March - while excess



non-COVID deaths in hospital fall. Credit: University of Leeds

A major new study has identified 2085 excess deaths in England and Wales due to heart disease and stroke during the peak of the COVID-19 pandemic. On average, that is 17 deaths each day over four months that probably could have been prevented.

Excess deaths are the number of deaths above what is normally expected—and the figure relates to the period from 2 March to 30 June, 2020. The scientists believe the excess deaths were caused by people not seeking emergency <a href="https://example.com/hospital">hospital</a> treatment for a <a href="heart">heart</a> attack or other acute cardiovascular illness requiring urgent medical attention, either because they were afraid of contracting COVID-19 or were not referred for treatment.

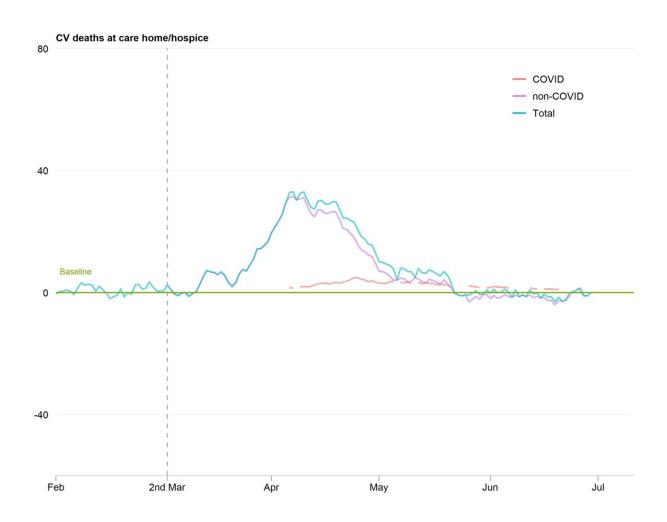
Over the same period, there was a sharp rise in the proportion of people who died at <a href="https://www.nome.com/home.

The investigation was carried out by a team of data scientists and clinicians, led by academics at the University of Leeds. The other collaborators were from Keele University, NHS Digital, the Office for National Statistics, Barts Health NHS Trust, and University College



London. This is the third major study from academics investigating how the peak of the COVID-19 pandemic affected emergency cardiovascular services.

Dr. Jianhua Wu, Associate Professor in the School of Medicine at Leeds, led the latest study. He said: "This study is the first to give a detailed and comprehensive picture of what was happening to people who were acutely ill with cardiovascular disease cross England and Wales. "It reveals a large number of excess deaths. The findings will help Government and the NHS to develop messages that ensure people who are very ill do seek help."





There are three graphs that help explain this story. They show the location of excess daily deaths: at home, in care homes and in hospital from February 2020 through to the end of June. Lockdown began on 23 March. Excess deaths at home and in care homes rise sharply from the middle of March - while excess non-COVID deaths in hospital fall. Credit: University of Leeds

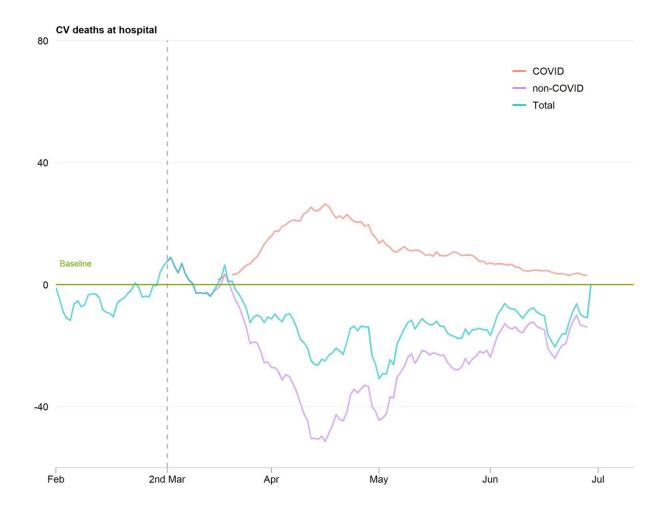
#### **Measuring excess deaths**

The analysis looked at the information that is collected when a death certificate is issued. It details the cause of death and where the person died. To provide baseline data, the study looked at cardiovascular deaths from the 1 January 2014 through to 30 June 2020.

In the four months from 2 March, 2020—when the first COVID-19 death was registered in the UK—to 30 June, there were 28,969 cardiovascular deaths. That was compared to the average number of deaths seen for the same period over each of the previous six years. It was eight percent higher, revealing 2085 excess deaths. The excess cardiovascular deaths began to emerge in late March 2020 and peaked in early April—this was at the time the Government was promoting its 'Stay at home, Protect the NHS, Save lives' messages. That may have resulted in fewer people being prepared to go to hospital when they were becoming ill, either because they were worried about becoming infected by COVID-19 or were worried about overwhelming the NHS.

Previous studies by the researchers, published in *The Lancet* and *European Heart Journal—Quality of Care and Clinical Outcomes*, have revealed that the number of people arriving at hospital with a heart attack fell sharply, with some units seeing just over half the expected number of cases.





There are three graphs that help explain this story. They show the location of excess daily deaths: at home, in care homes and in hospital from February 2020 through to the end of June. Lockdown began on 23 March. Excess deaths at home and in care homes rise sharply from the middle of March - while excess non-COVID deaths in hospital fall. Credit: University of Leeds

### Changes in where people were dying

This latest analysis has revealed a shift in where people were dying. There were proportionately fewer deaths in hospital compared to the



baseline data: 53.4 percent versus 63 percent. Proportionately more deaths were happening at home: 30.9 percent v 23.5 percent—and in care homes: 15.7 percent v 13.5 percent. Excess deaths were disproportionately happening at home, up by 35 percent when compared with what would be expected, and in care homes, up by 32 percent increase. In the paper, the scientists noted: "This 'displacement of death', most likely, signifies that the public either did not seek help or were not referred to hospital during the pandemic..."

# Cause of death

For people in care homes and hospices, the most prevalent cause of death was stroke and heart failure. For those who died at home, it was heart attack or heart failure. Pulmonary embolism and cardiogenic shock, where the heart can't supply enough blood to the body, were the most frequent causes of death for those who died in hospital.

Professor Gale said: "Our study has revealed that people who died at home were most likely to have had a heart attack. This is further support for the speculation that many people were staying away from hospital even though they were very ill with an acute cardiovascular illness. The reality of an untreated <a href="heart attack">heart attack</a> is that it will cause complications—and that will either lead to <a href="death">death</a>, heart failure or lifethreatening heart rhythms. The messages that went out at the time of lockdown were important. The NHS did need protecting from a potential surge of COVID-19 cases. But some people may have taken the messaging to mean that the NHS was not able to cope if they had a medical emergency, or that hospitals were a place where they would catch the contagion. As the NHS prepares for any future wave of COVID-19, it needs to ensure people clearly understand that hospitals are open and have processes in place to minimise the risks of patients becoming infected with COVID-19."



**More information:** Jianhua Wu et al, Place and causes of acute cardiovascular mortality during the COVID-19 pandemic, *Heart* (2020). DOI: 10.1136/heartjnl-2020-317912

# Provided by University of Leeds

Citation: Thousands of excess deaths from cardiovascular disease during the COVID-19 pandemic (2020, September 29) retrieved 25 April 2024 from <a href="https://medicalxpress.com/news/2020-09-thousands-excess-deaths-cardiovascular-disease.html">https://medicalxpress.com/news/2020-09-thousands-excess-deaths-cardiovascular-disease.html</a>

This document is subject to copyright. Apart from any fair dealing for the purpose of private study or research, no part may be reproduced without the written permission. The content is provided for information purposes only.